Graduate Exit Survey 2017-2018

No. of responses = 243



Overall indicators av.=1.7 dev.=0.9 Global Index 5. How useful were the following components of the av.=1.3 dev.=0.6 College Success Course in contributing to your success at SUSLA? 7. Satisfaction with University and Academic av.=1.8 dev.=0.9 **Support Services** av.=1.7 dev.=0.8 8. Satisfaction with Instructors in Major 9. University Contribution to Knowledge, Skills and av.=1.4 dev.=0.6 Personal Dévelopment Survey Results 1. Demographic Data 1.1) Gender n=241 av.=1.8 dev.=0.4 19.5% Male 80.5% Female **Ethnicity** n=240 av.=1.3 dev.=1 African American or Black 87.5% Hispanic 0% White 9.2% American Indian or Alaska Native 0% Asian or Pacific Islander 1 2.1% Native Hawaiian or Other Pacific Islander 0% International [] 1.3% 1.3) Age n=243 av.=2.8 dev.=1.2 18-21 17.7% 22-25 15.6%

26-35

36-45

46+

42.4%

15.6%

8.6%

Married	21.5%	n=242 av.=3.2 dev.=1.3
Divorced	9.5%	dev.=1.3
Widowed [1.2%	
Never Married	67.8%	
1.5) Current Annual Income		
Less than \$9,999	44%	n=243 av.=2.1
\$10,000-\$19,999	21.8%	dev.=1.3
\$20,000-29,999	17.3%	
\$30,000-39,999	9.5%	
\$40,000+	7.4%	
1.6) Last enrollment status		
Full-time	83.5%	n=243 av.=1.2
Part-time Part-time	16.5%	av.=1.2 dev.=0.4
1.7) Upon admission to SUSLA, were you a:		
First-time freshman	62.8%	n=242 av.=1.4
Transfer student	37.2%	dev.=0.5
^{1,8)} While attending SUSLA, did you require special accommodations (i.e., disability service	ces)?	
Yes 🗍	4.1%	n=244 av.=2
No	95.9%	dev.=0.2
1.9) Did you receive the accommodations that you requested?		
Yes	90%	n=10 av.=1.1
No	10%	dev.=0.3

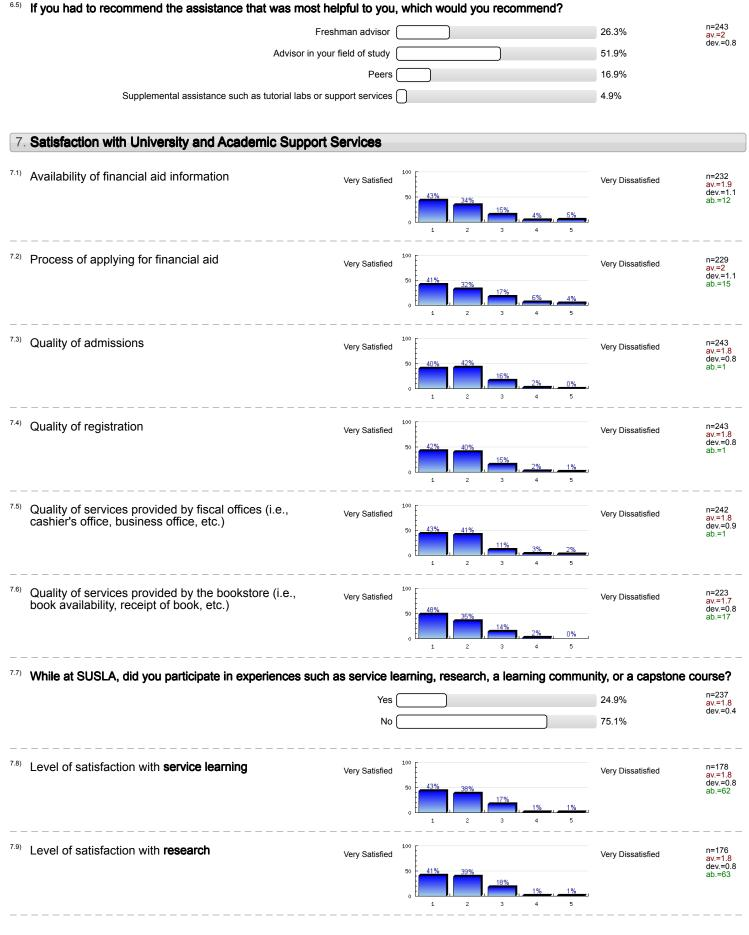
2. About Your Degree

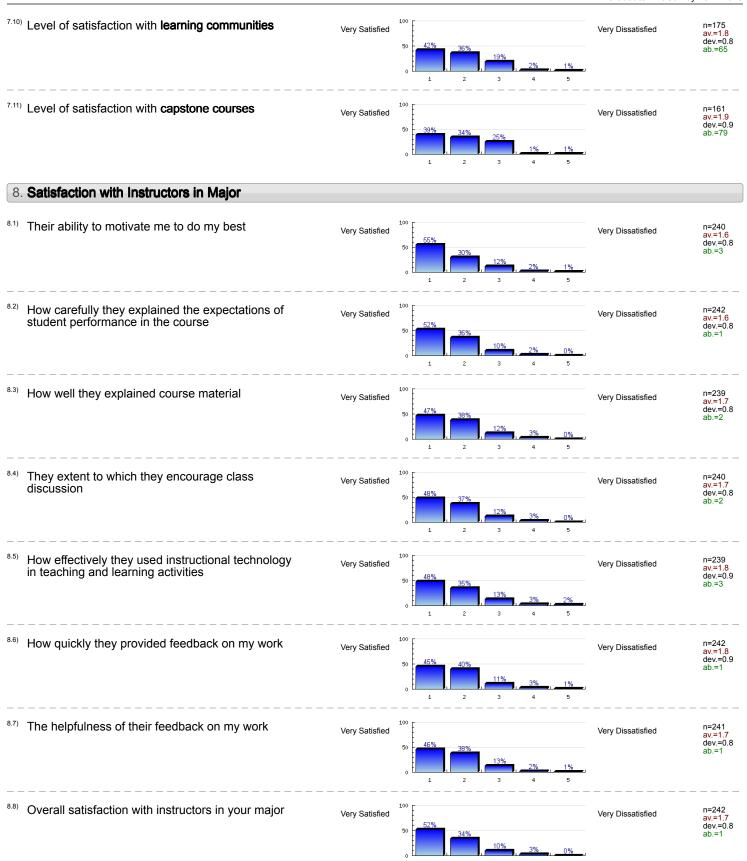
^{2.1)} Major

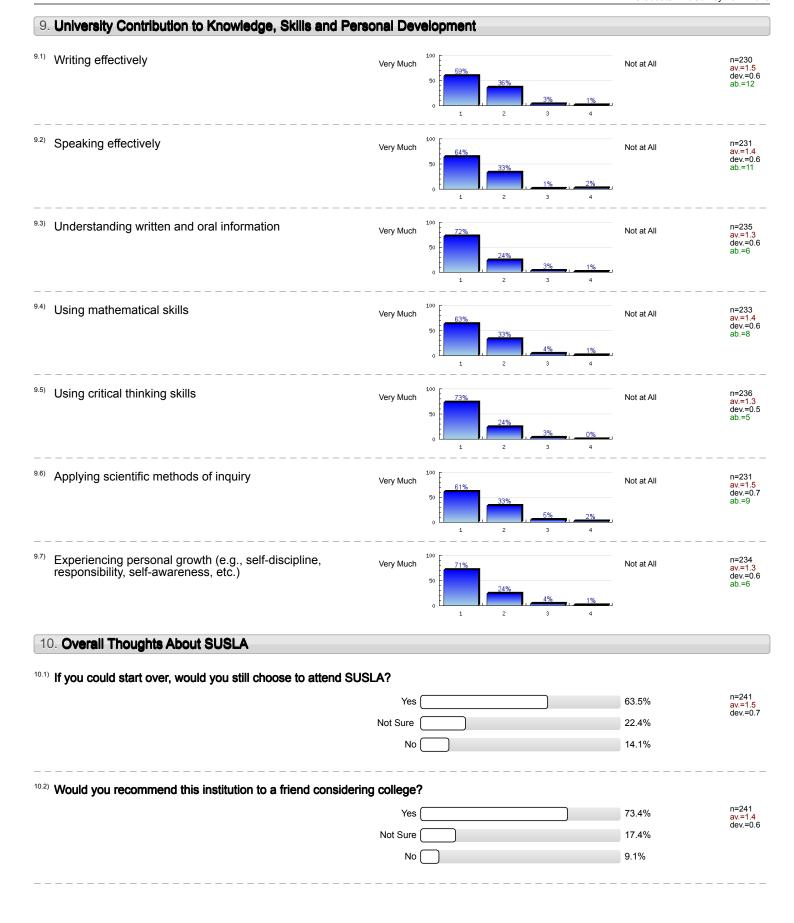
Accounting	0	1.8%	n=227
Airframe and Powerplant Maintenance Technology	0	2.6%	
Biology	0	2.6%	
Business Management		6.6%	
Child Development	0	1.8%	
Computer Science	I	0.4%	
Criminal Justice Administration		9.3%	
Dental Hygiene	0	2.6%	
Dialysis Technician	0	3.5%	
Emergency Medical Technician-Basic		7.5%	
General Studies: Biology Concentration	I	0.4%	
General Studies: Business Management Concentration	I	0.9%	
General Studies: Health and Physical Education	0	1.8%	
General Studies: Physics Concentration	I	0.4%	
General Studies: Psychology Concentration	0	1.8%	
General Studies: Science/Pre-Allied Health Concentration	O	1.3%	
General Studies: No Concentration		10.1%	
Health Information Technology		5.3%	
Human Services	0	4%	
Healthcare Access Associate	0	2.2%	
Medical Coding	I	0.4%	
Medical Laboratory Technician	Ō	1.3%	
Nursing		20.7%	
Phlebotomy		4.8%	
Radiologic Technology	Ō	1.3%	
Respiratory Therapy	0	1.8%	
Sterile Processing Technology	0	2.2%	
Surgical Technology	I	0.4%	
²²⁾ Degree Attained			
Associate's Degree		74.6%	n=240 av.=1.5 dev.=0.9
Technical Diploma	Ō	1.3%	401. 0.0
Certificate		24.2%	
^{2.3)} While working on this degree, did you stop attending classes for at le	ast one competer or maro?		
		10.99/	n=242
Yes		19.8%	av.=1.8 dev.=0.4
No		80.2%	

2.7)	How many times did you change your major?			
	Did not change it		66.3%	n=243 av.=1.4
	1		25.5%	dev.=0.7
	2		6.2%	
	3 or more	0	2.1%	
2.10)	Were you aware of the course requirements needed to complete you	r program of study?		
	Yes		94.1%	n=238 av.=1.1
	No		5.9%	dev.=0.2
3.	Plans After Graduation			
3.1)	What are your plans immediately after graduation (select the most ap	ppropriate response)?		
	I have accepted a paid job related to my field of study		10.7%	n=243 av.=3.2
	Pursuing employment in field of study		49.4%	dev.=1.8
	Employment not in field of study	0	2.5%	
	Enroll in an associate's degree program	0	4.1%	
	Enroll in a bachelor's degree program		24.7%	
	Enlist in the military		0.4%	
	Other		8.2%	
1	Your First Year at SUSLA			
4.	TOUI FIIST TEAT AT SUSLA			
4.1)	How would you rate your college experience during your first year at	SUSLA?		
	Excellent		34.8%	n=244 av.=2
	Good		38.5%	dev.=0.9
	Fair		22.1%	
	Poor	0	4.5%	
4.2)	Did you take a College Success Course?			n=242
	Yes		58.7%	av.=1.4 dev.=0.5
	No		41.3%	
4.3)	When did you take the College Success Course?			
	First semester		63.9%	n=144 av.=1.5
	Second semester		20.1%	dev.=0.8
	Third semester or later		16%	
4.4)	Did you find the College Success Course helpful in navigating your co	 ollege experience?		
	Yes		86.1%	n=144 av.=1.1
	No		13.9%	dev.=0.3
			,	

5. How useful were the following components of the College Success Course in contributing to your success at SUSLA? Understanding my learning style n=143 Very Useful Not Useful At All av.=1.3 dev.=0.6 ab.=1 Developing my degree plan Very Useful Not Useful At All av.=1.3 dev.=0.6 Learning how to manage my time n=143 av.=1.3 dev.=0.6 Very Useful Not Useful At All 50 Applying what was taught in the CS course in n=142 av.=1.3 dev.=0.6 Very Useful Not Useful At All other courses 50 6. Academic Advising When were you assigned an academic advisor? n=243 av.=1.3 dev.=0.6 First semester 80.7% 12.3% Second semester Third semester or later 7% How satisfied were you with the accuracy of the information provided about degree requirements and course sequencing? n=243 av.=1.6 dev.=0.6 Very Satisfied 45.7% Satisfied 48.6% Dissatisfied 5.8% Very Dissatisfied 0% How satisfied were you with your advisor's knowledge of campus policies and procedures? n=236 av.=1.6 dev.=0.6 Very Satisfied 45.3% Satisfied 49.6% Dissatisfied 4.7% Very Dissatisfied 0.4% How satisfied were you with your advisor's knowledge about your options after graduation (e.g., graduate school, employment, etc.)? n=225 av.=1.6 dev.=0.6 Very Satisfied 49.3% Satisfied 44.9% Dissatisfied (5.3% Very Dissatisfied 0.4%







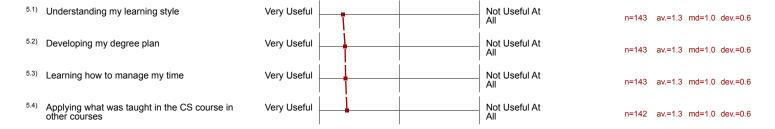
$^{\rm 10.3)}$ How would you evaluate the overall quality of instruction at SUSLA	A?		
Excell	lent	39%	n=241 av.=1.9 dev.=0.9
Go	ood	36.1%	dev.=0.9
F	Fair	19.5%	
Pi	Poor	5.4%	
$^{\rm 10.4)}$ How would you evaluate the overall $$ quality of instruction at SUSL	A IN YOUR MAJOR?		
Excelle	ent	59.3%	n=241 av.=1.6 dev.=0.8
Go	ood	26.6%	dev.=0.8
F	Fair	9.5%	
Pi	Poor	4.6%	
10.5) How would you describe the learning environment on this campus	?		
Very Stro	ong	39.3%	n=242 av.=1.7
Stro	ong	49.2%	dev.=0.7
We	eak 💮	9.1%	
Very We	eak 🏻	2.5%	

Profile

Compilation: Graduate Exit Survey 2017-2018

Values used in the profile line: Mean

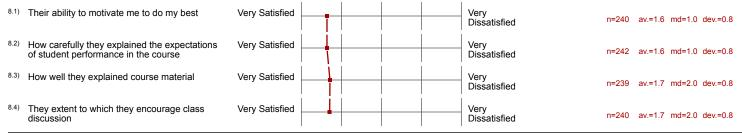
5. How useful were the following components of the College Success Course in contributing to your success at SUSLA?



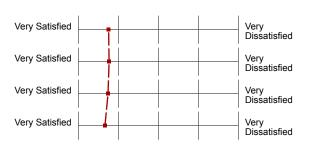
7. Satisfaction with University and Academic Support Services

7.1) Availability of financial aid information	Very Satisfied	Very Dissatisfied	n=232 av.=1.9 md=2.0 dev.=1.1
7.2) Process of applying for financial aid	Very Satisfied	Very Dissatisfied	n=229 av.=2.0 md=2.0 dev.=1.1
7.3) Quality of admissions	Very Satisfied	Very Dissatisfied	n=243 av.=1.8 md=2.0 dev.=0.8
7.4) Quality of registration	Very Satisfied	Very Dissatisfied	n=243 av.=1.8 md=2.0 dev.=0.8
7.5) Quality of services provided by fiscal of e., cashier's office, business office, etc.		Very Dissatisfied	n=242 av.=1.8 md=2.0 dev.=0.9
7.6) Quality of services provided by the boo (i.e., book availability, receipt of book, 6		Very Dissatisfied	n=223 av.=1.7 md=2.0 dev.=0.8
7.8) Level of satisfaction with service learnin	ng Very Satisfied	Very Dissatisfied	n=178 av.=1.8 md=2.0 dev.=0.8
7.9) Level of satisfaction with research	Very Satisfied	Very Dissatisfied	n=176 av.=1.8 md=2.0 dev.=0.8
7.10) Level of satisfaction with learning comm	munities Very Satisfied	Very Dissatisfied	n=175 av.=1.8 md=2.0 dev.=0.8
7.11) Level of satisfaction with capstone cou	rses Very Satisfied	Very Dissatisfied	n=161 av.=1.9 md=2.0 dev.=0.9

8. Satisfaction with Instructors in Major



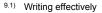
- 8.5) How effectively they used instructional technology in teaching and learning activities
- 8.6) How quickly they provided feedback on my work
- 8.7) The helpfulness of their feedback on my work
- 8.8) Overall satisfaction with instructors in your major



n=239 av.=1.8 md=2.0 dev.=0.9 n=242 av.=1.8 md=2.0 dev.=0.9 n=241 av.=1.7 md=2.0 dev.=0.8

n=242 av.=1.7 md=1.0 dev.=0.8

9. University Contribution to Knowledge, Skills and Personal Development



- 9.2) Speaking effectively
- 9.3) Understanding written and oral information
- 9.4) Using mathematical skills
- 9.5) Using critical thinking skills
- ^{9.6)} Applying scientific methods of inquiry
- 9.7) Experiencing personal growth (e.g., self-discipline, responsibility, self-awareness, etc.)



n=230 av.=1.5 md=1.0 dev.=0.6

n=231 av.=1.4 md=1.0 dev.=0.6

n=235 av.=1.3 md=1.0 dev.=0.6

n=233 av.=1.4 md=1.0 dev.=0.6

n=236 av.=1.3 md=1.0 dev.=0.5

n=231 av.=1.5 md=1.0 dev.=0.7

n=234 av.=1.3 md=1.0 dev.=0.6